





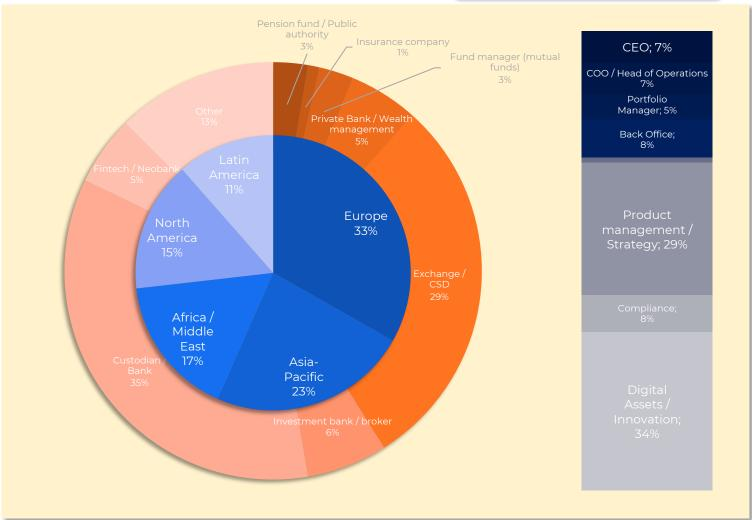
Since 2020, the annual **ISSA "DLT in the Real World"** industry survey has been providing unique, market-wide clarity on the DLT and digital asset realisation journey.

With the support of Accenture, Broadridge, Fnality and Metaco, the "ISSA DLT in the Real World" survey offers statistical clarity on how and where DLT and digital assets are taking hold in the capital markets today – what the business cases are built on, what challenges practitioners face and where the technology is being used to deliver benefits.

This document summarises the key statistical findings of our campaign so far. We would love to hear your reactions to these findings and so please reach out if you have any comments or questions (to info@thevalueexchange.co).

359

Teams and departments participated in this 2023 industry survey



Key Findings overview



DLT in the Real World in 2023: Key headlines

47% 39% of the industry is now live with DLT, a 7% increase on last year. Meanwhile, project 'building' activity has declined by 7% YoY.

We are getting better at managing our DLT projects, with 75% now delivering against expected returns (up from 49% in 2022).

Cost efficiencies are now the key driver of DLT projects (core to 28% of respondents). But liquidity benefits are only driving 9% of projects. Are we missing an opportunity?

Five key asset classes are ready to scale - consistently meeting and exceeding expectations. Leading the list are OTC derivatives, structured products and securities finance.

-50% DLT is more important than ever to the buy side in 2023, but asset owners are disengaging with DLT – seeing it as 50% less relevant to their businesses than last year.

We are taking a longer-term view of DLT, with an 8% less shift in the time-horizon that respondents expect DLT to deliver in: From this year to over 3-5 years.

The business case is (increasingly) the biggest challenge in realizing DLT projects – with 59% of respondents struggling (up 10% from 2022).

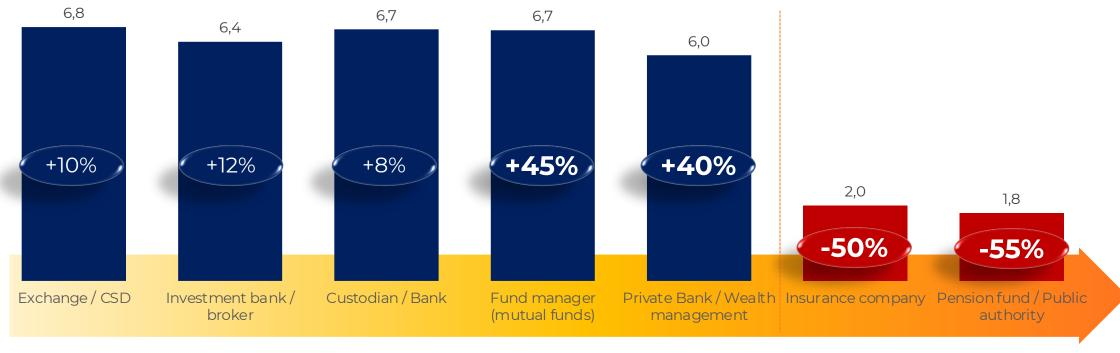
Overview

39% of us are live with DLT and digital assets in 2023– but we passed the peak of the hype-cycle in 2021



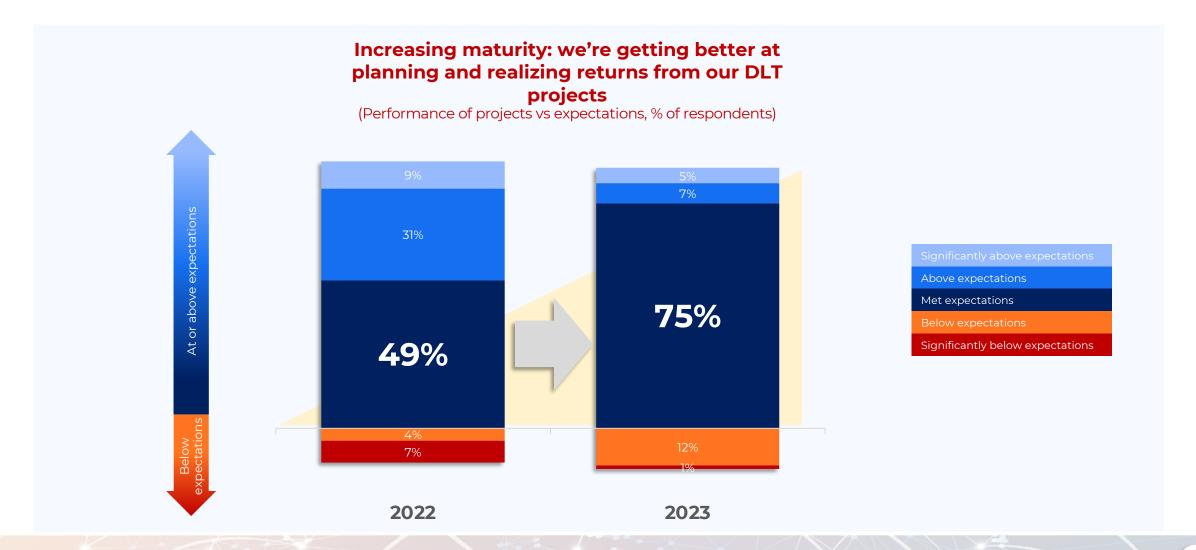
DLT is more important than ever to the buy-side, but asset owners are disengaging quickly

Importance of DLT to firms (score out of 10 and % change YoY)



Sell side Buy side

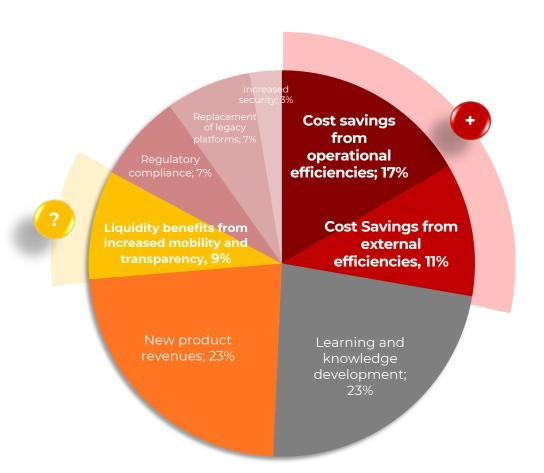
Our DLT maturity is increasing: 75% of our projects are now delivering as expected

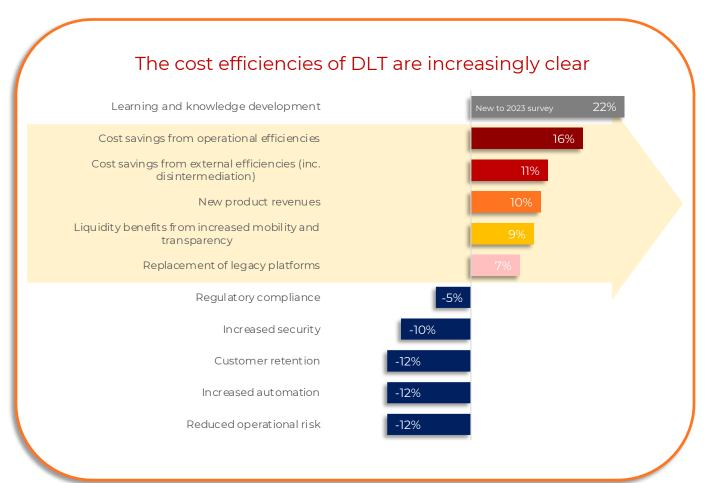


Our perspective is shifting: -8% YoY are expecting DLT to deliver in a year



28% of DLT projects are now focused on cost savings – but what about the liquidity benefits?

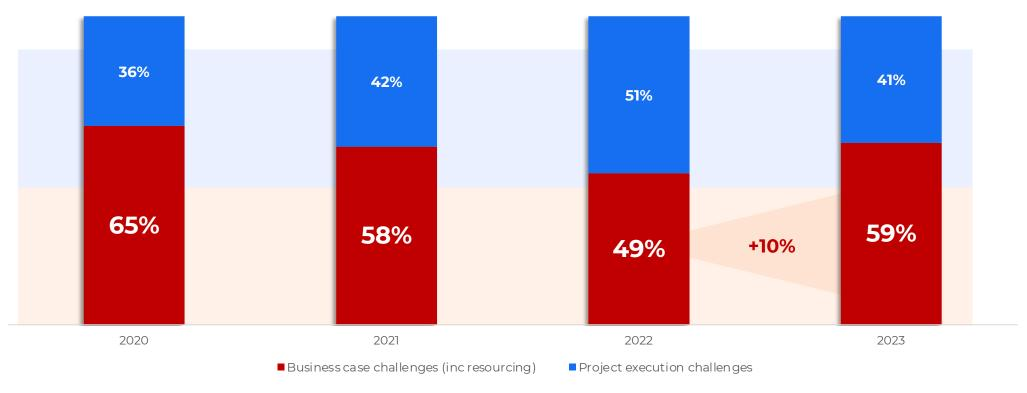




The business case is the biggest challenge for 59% of the industry, up 10% from 2022, but the same level as 2021

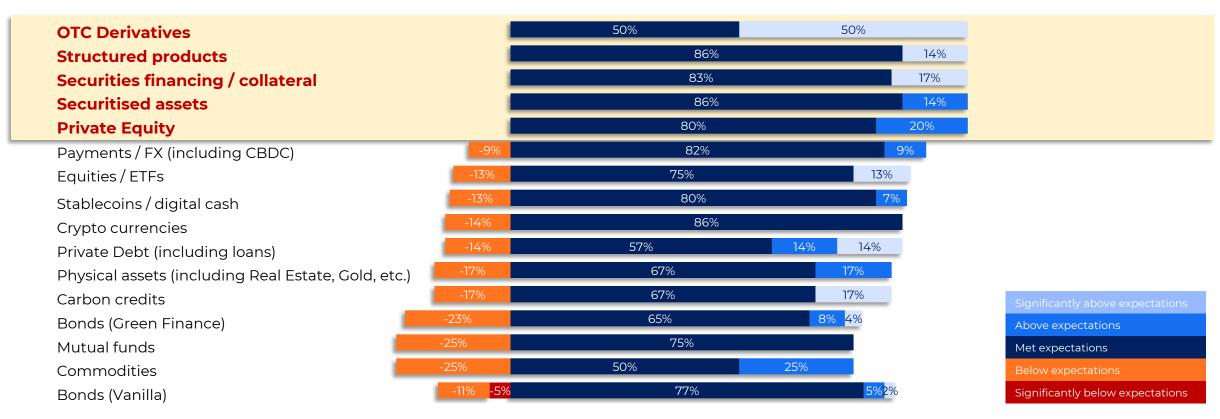
Balance of challenges between business case and execution issues

(by % of total respondents seeing each as blocking issues, each year)



Top 5 asset classes are delivering and ready to scale

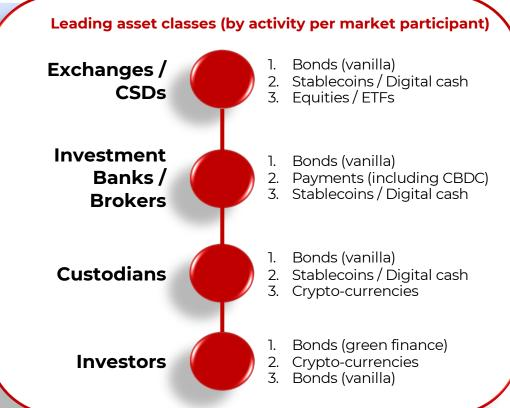
Top 5 asset classes are consistently meeting or exceeding expectations



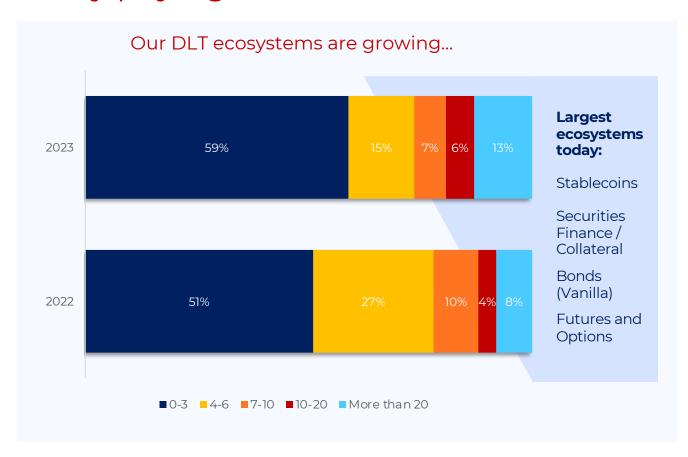
How are we running projects?

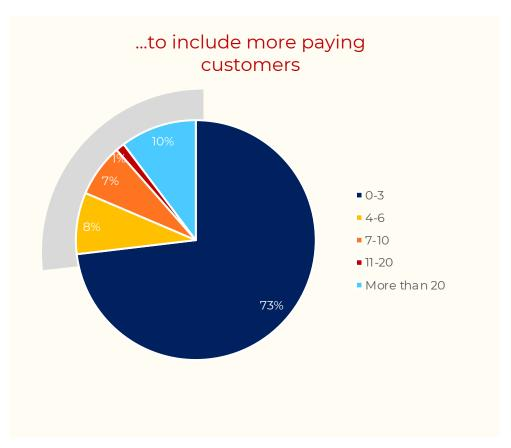
67% of DLT project activity centres on the top 8 asset classes



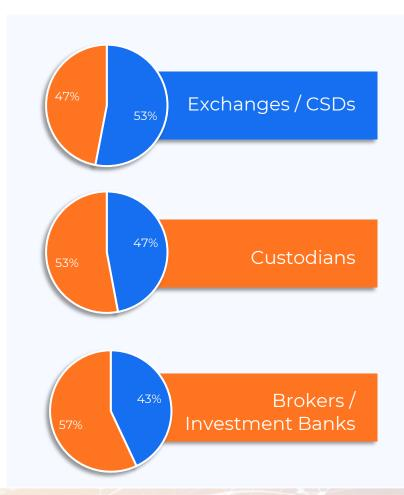


26% of projects now have over 7 participants – including almost as many paying customers

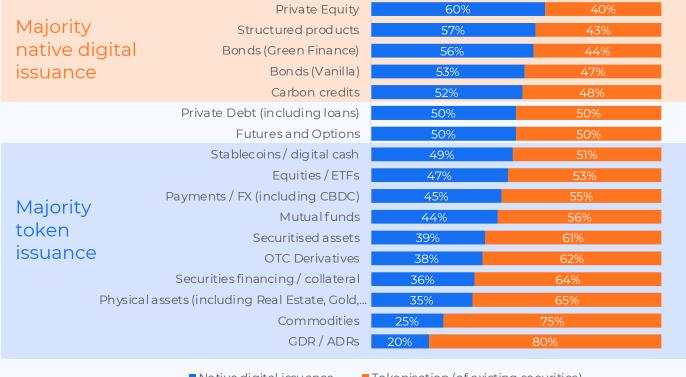




Tokenisation prevails for 60% of asset classes



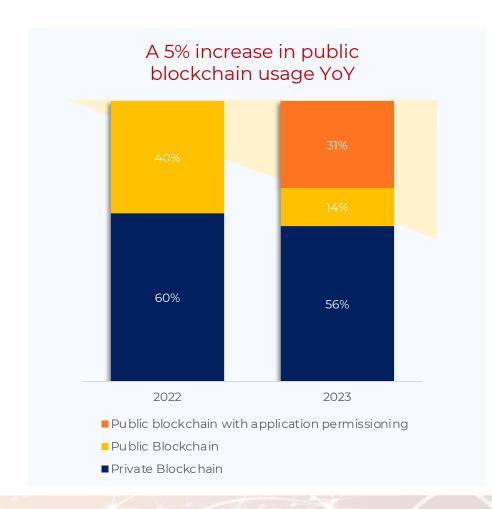


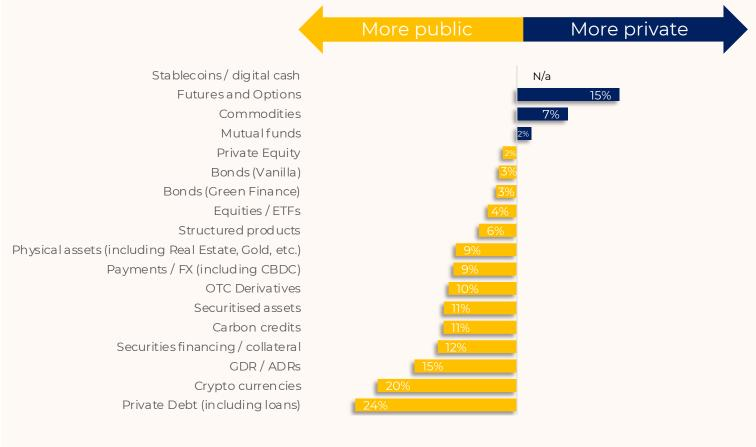


■ Native digital issuance

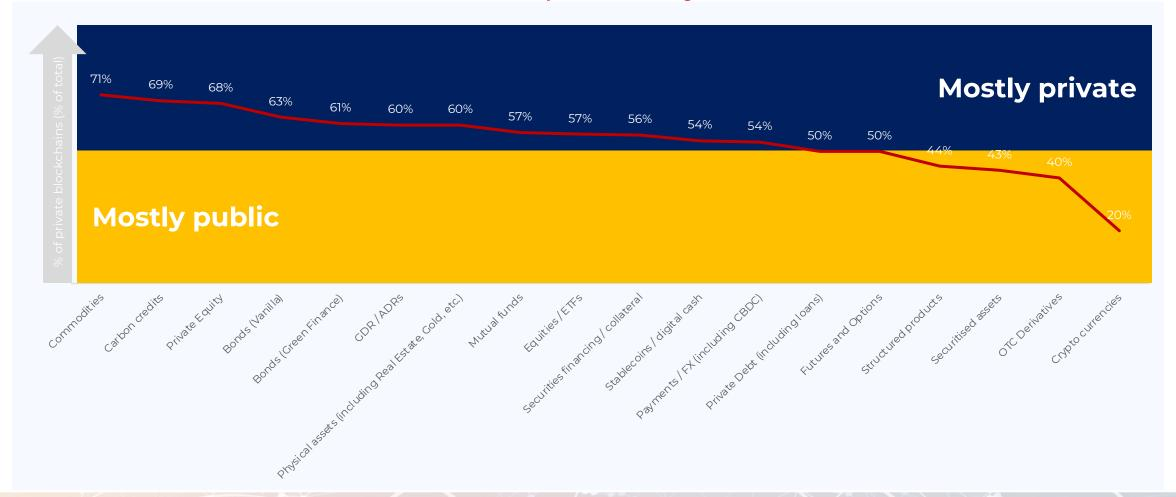
■ Tokenisation (of existing securities)

82% of asset classes are looking to move across to public blockchains

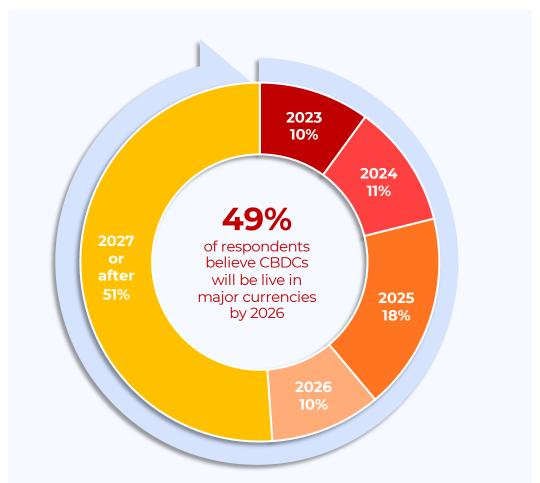


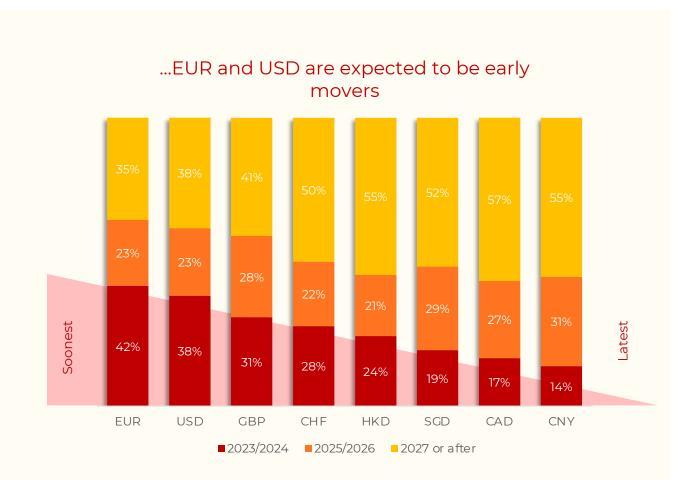


We want to move to public blockchains, yet the majority of blockchains are still run privately



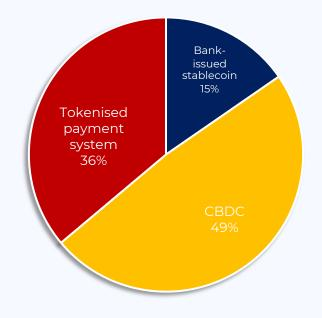
Digital currencies are expected to be operational across major currencies within 3 years



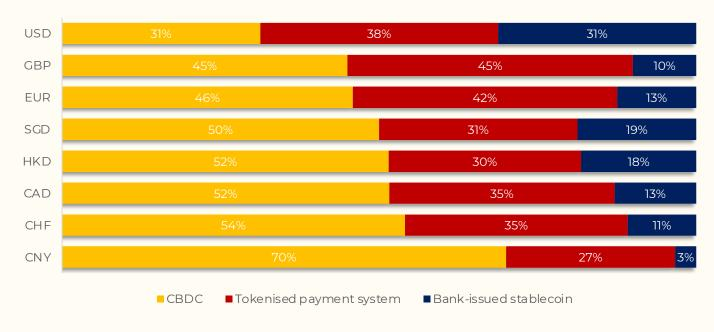


Whilst we continue to back CBDC development, our approach to the funding leg is increasingly pragmatic amongst major currencies

Almost half of respondents expect CBDCs to prevail in the next five years



...but we are increasingly willing to leverage other technologies in the meantime for USD, GBP and EUR especially



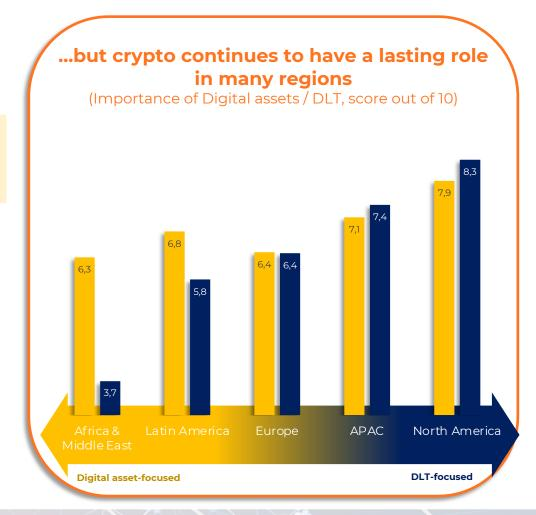
Opportunities and Challenges

Opportunities for DLT
Crypto hasn't killed DLT interest - DLT momentum is robust in the institutional markets

Live deployments of DLT outnumber crypto especially in the institutional markets

(% of each segment live with digital assets and DLT)





Opportunities for DLT

OTC and Securities Finance are ready to deliver results today

Why are we running projects today?



OTC Derivatives

Securities financing / collateral

Structured products

Physical assets (including Real Estate, Gold, etc.)

Others

Private Debt (including loans)

Equities / ETFs

Crypto currencies

Carbon credits

Mutual funds

Private Equity

Bonds (Vanilla)

GDR/ADRs

Securitized assets

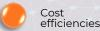
Stablecoins / digital cash

Payments / FX (including CBDC)

Bonds (Green Finance)

Futures and Options



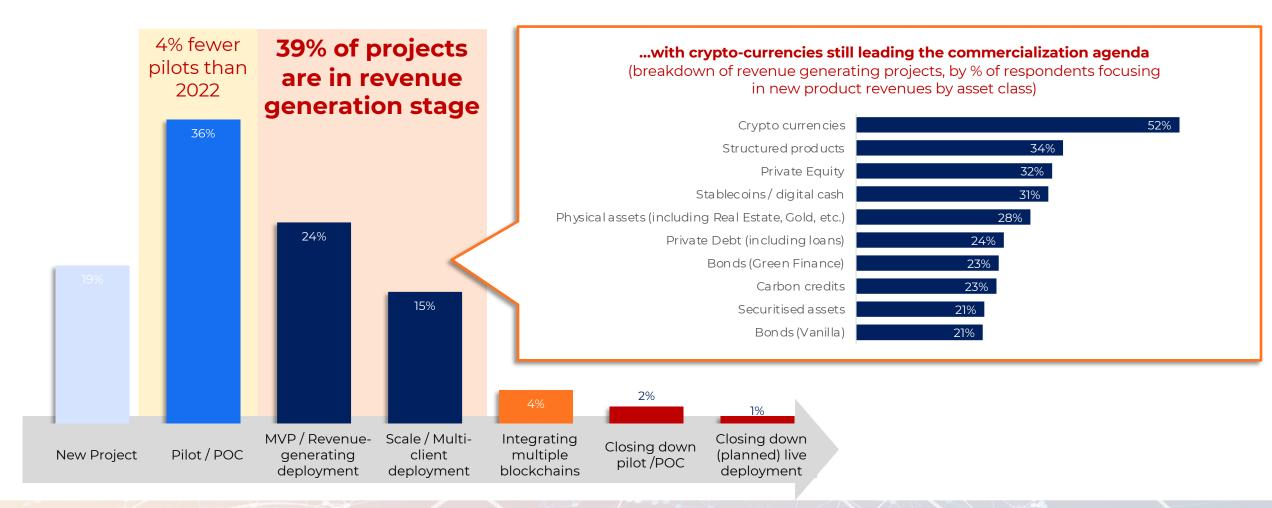




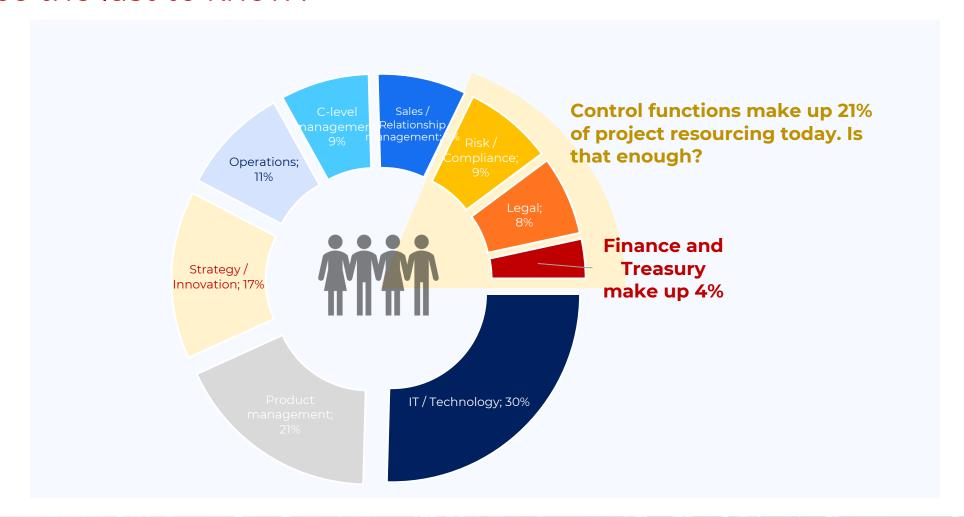


Opportunities for DLT

More DLT projects are in revenue-generating mode than any other stage today – especially bonds

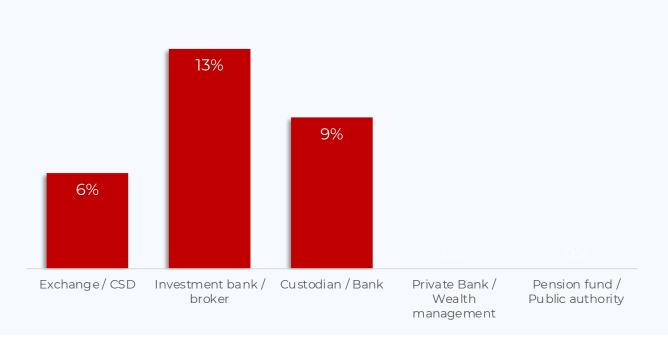


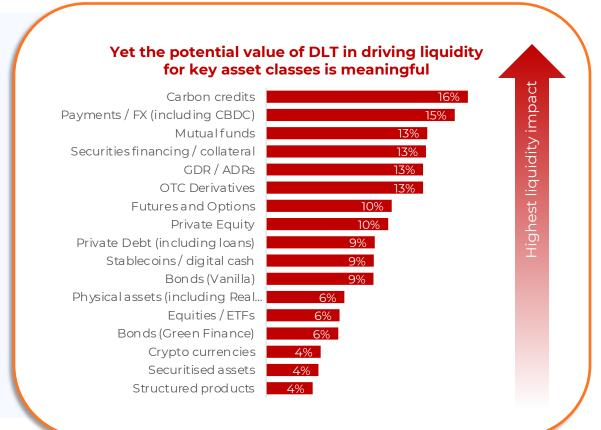
Is finance the last to know?



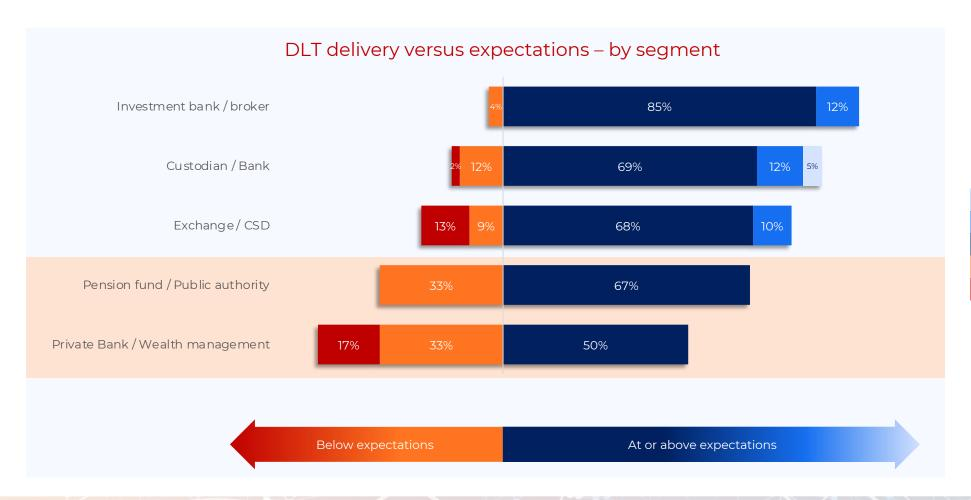
Is it all operational? Are we under-stating the potential liquidity benefits?

Only 13% of investment banks' DLT initiatives are focused on liquidity benefits – falling to 0% amongst the buy-side





DLT and digital assets are delivering for the sell-side but disappointing the buy-side

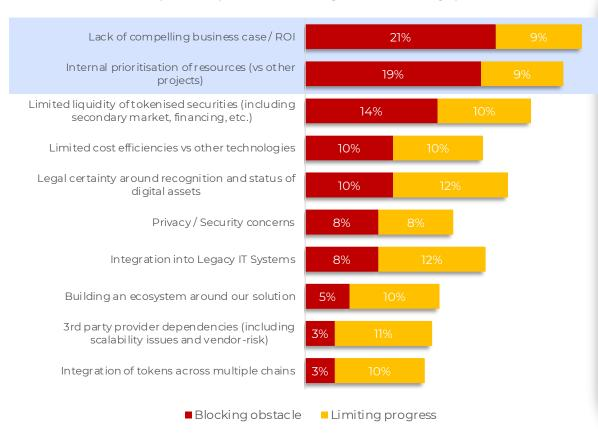




The case for DLT (with other technologies) is a pressing issue in a resource-constrained environment

Making the case for DLT: half of us still struggle in 2023

(% of respondents facing each challenge)












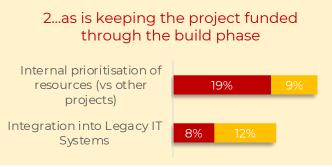
Whilst challenges diminish in impact after the business case, legacy and connectivity remain a challenge throughout





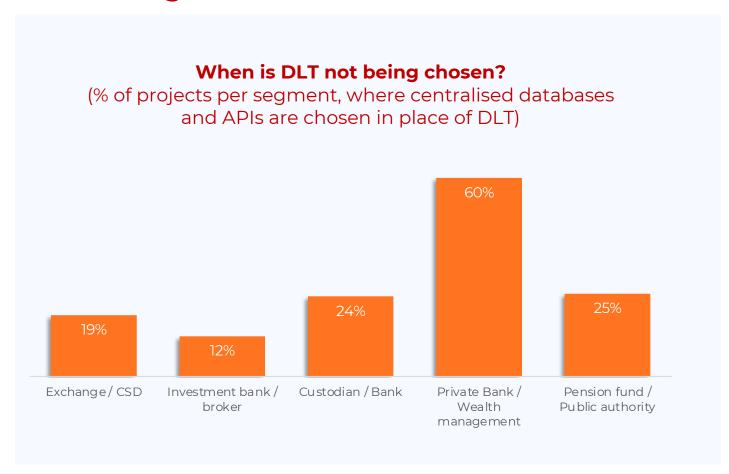


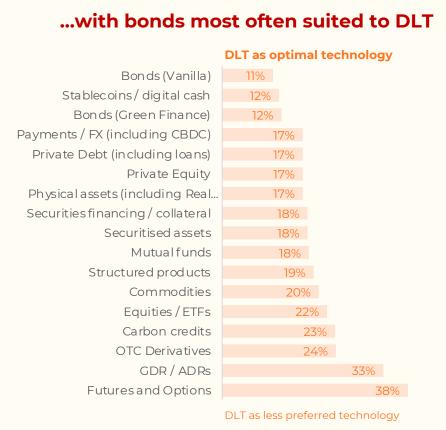




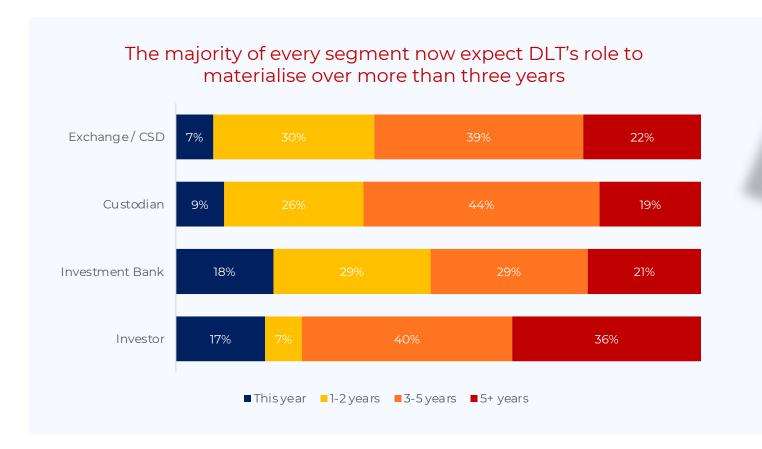


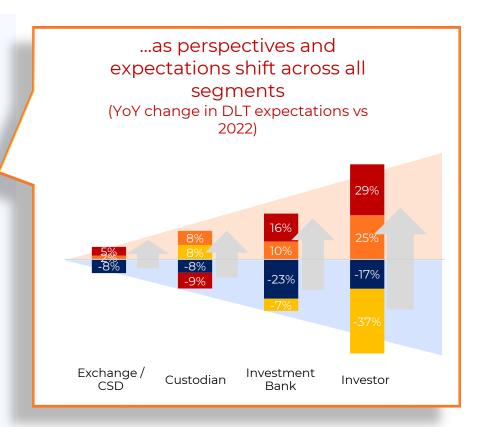
60% of wealth and investment managers are choosing other technologies instead of DLT





Obstacles in engagement and ecosystem build are slowing expectations of DLT







This report has been prepared by The VX (Canada) Ltd. and is provided for information purposes only.

The information contained herein has been compiled from sources believed to be reliable, but, although all reasonable care has been taken to ensure that the information contained herein is not untrue or misleading, we make no representation that it is accurate or complete and it should not be relied upon as such. All opinions and estimates included herein constitute our judgment as at the date of this report and are subject to change without notice.

Unless we provide express prior written consent, no part of this report should be reproduced or distributed. We do not accept any liability if this report is used for an alternative purpose from which it is intended, nor to any third party in respect of this report.

This document must not be considered as an offer to sell or a solicitation of an offer to buy any product, security or service.