2020 in Perspective Key survey findings

actionable commercial insight



Introductions



actionable insights and benchmarks on where the market is making its bets for 2020: across regulation, transformation and markets



Over 5,000 financial market specialists polled

Asia-Pacific, Europe, Africa and North America

Pension Funds, Insurers, Fund managers, Brokers, Banks, Custodians and Service providers

CEOS, COOs, Compliance, Front office, Product managers, Middle office, Back Offices



What does 2020 look like?



How are you feeling about 2020?







How are you feeling about 2020?





Your hopes and fears





Global

Top-line revenue growth

Macro-economic conditions

Insurers

Cost Control

Internal Change Internal Delivery

Fund managers

\$ Top-line revenue growth

Macro-economic conditions

Brokers

\$ Top-line revenue growth

Regulation

Banks

\$ Top-line revenue growth

Exchanges

Internal transformation

Macro-economic conditions

Where's the money going?

World		Americas	Europe	Sellside	Buyside
19%	"Keeping the lights on"	14%	21%	20%	19%
21%	Multi-year projects	23%	16%	19%	26%
22%	Regulatory spend	13%	30%	26%	15%
15%	Other Spend	24%	13%	13%	19%
23%	New projects	26%	21%	23%	21%



What are the super-regs?

Impact: Index changes

People touched: Brexit

Cost: Local exchange changes

	Industry	Fund Managers	Brokers	Banks / Custodians
Asia	China onshore 2.3 Exch / Mkt : 2.1 Product Dist 2.1	China onshore 2.5 Index changes 2.2 Product Dist. 2.1	Mifid II 2.2 Brexit 2.1 China onshore 2.1	Brexit 2.05 Index changes 2.0 CSDR 1.9 SRD-II 1.7
Europe	Initial Margining: 2.5 Index changes: 2.5 Product Dist: 2.2	Brexit 2.3 Initial Margining 2.3 Mifid II 2.3	CSDR 2.7 Brexit 2.7 Initial Margining 2.3	SRD-II 2.5 CSDR 2.1 Brexit 2.0 STFR 1.7
Americas	Index changes: 3 Liq Risk Mgt 2.5 Initial Margining 2.3	Liq Risk Mgt 2.5 Prod Dist 2.3 China Onshore 2.3	Brexit 3 CSDR 2.5 Mifid2 2.5	Index changes 3.0 SRD-II 2 Brexit 2



Who's worrying?



CEOs

China onshore

Mifid2

Product Distribution

Cyber

Digitisation



COOs

Initial Margining

Liq Risk Mgt

Exchange changes

Digitisation

Tokenisation



Compliance

SFTR

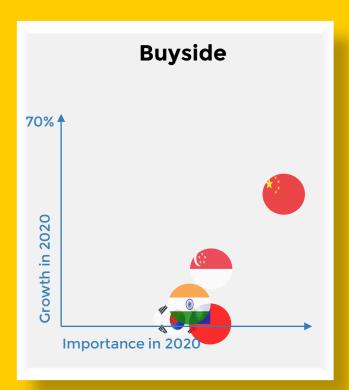
Brexit

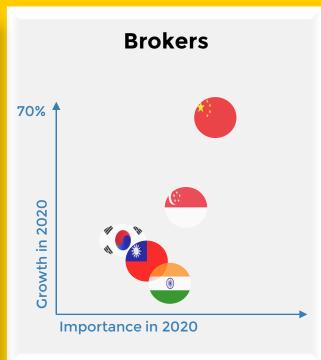
Cyber

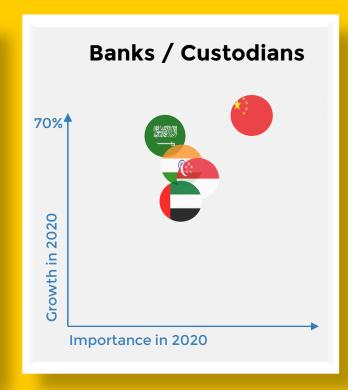
ESG



Where are the volumes coming from?



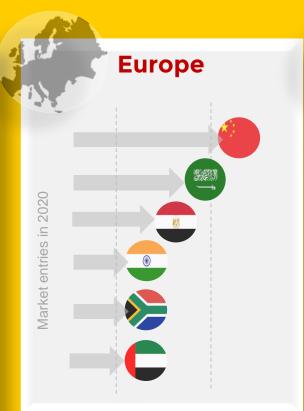


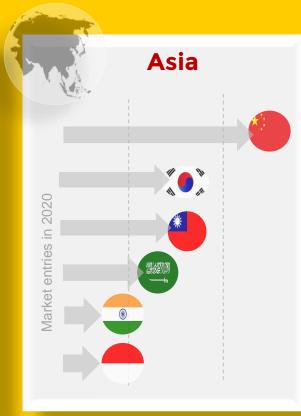




Where are we building new flows?










Where are we investing?

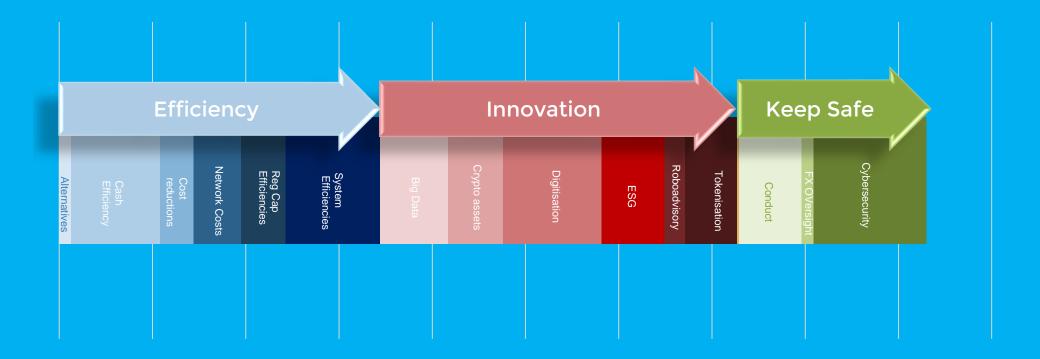
the localization effect





Where are we investing?

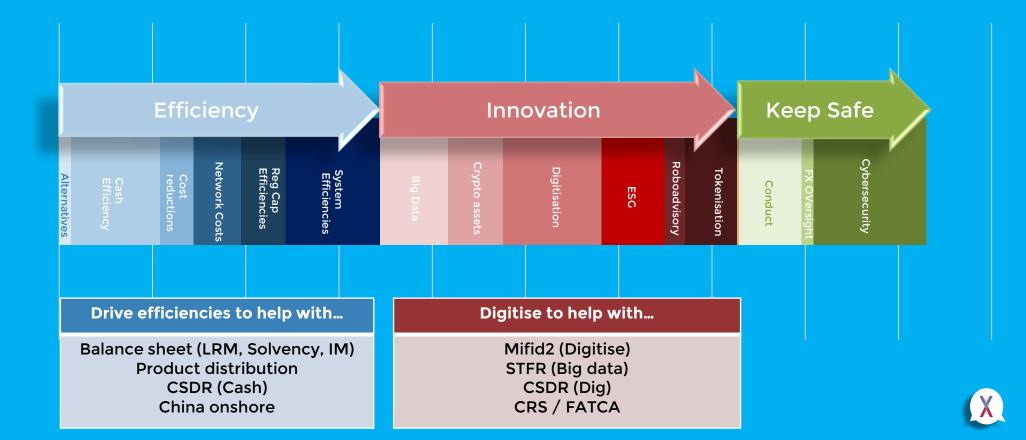
Cyber
Digitisation
Cash efficiencies
....now!



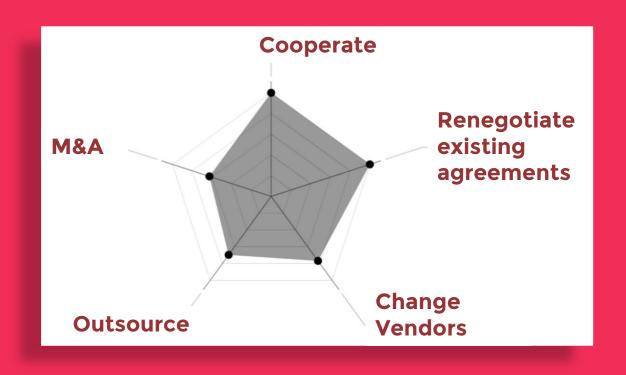


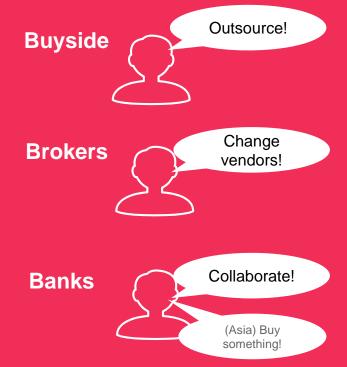
Where are we investing?

Cyber
Digitisation
Cash efficiencies
....now!



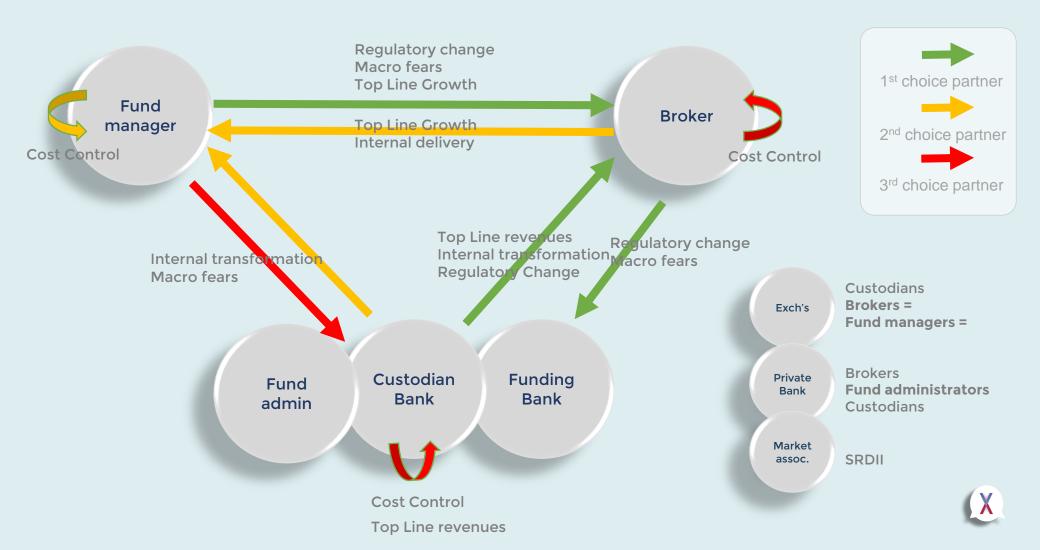
How are we delivering on change?







Collaboration in 2020



Top line revenues

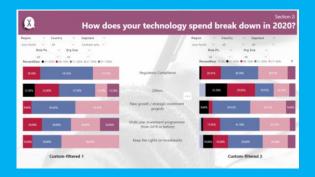
Cyber Collaboration

Brexit

China

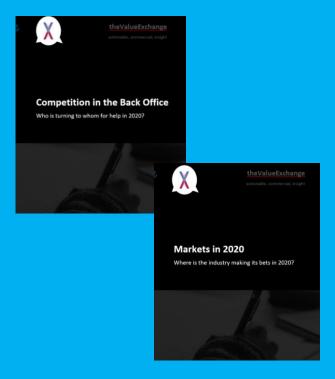


Want to know more?



Live, interactive database access.

See the data you want, how you want using our online survey data dashboard



Specialist research reports

Actionable, statistical insights on what the industry is doing in 2020

Competition: Who is turning to whom for help?

Markets: Where are we making our bets?

Join our webinar!

Join us on XXX for an interactive presentation of these survey results: including market reactions from leading industry specialists

[Date / Time]

Register at:



What's next?

Look out for "The Grey Costs per Trade" (a major, industry-shaping survey) early in 2020!

And remember to keep voting in our weekly **#vxbeat** polls on leading industry themes

Visit us at **thevalueexchange.co** and subscribe to keep up with all our projects!

#theValueExchange actionable commercial insight



The views and information presented in this document are intended only as indicative information and do not constitute investment advice or professional advice of any kind. All services of the ValueExchange are covered by our Terms and Conditions (which are available at thevalueexchange.co)

#theValueExchange

actionable commercial insight

